



study at POLIMI SCHOOL OF DESIGN

SCUOLA DEL DESIGN



Politecnico di Milano

Founded in 1863

One of the most important university in Italy.

It is a scientific and technological university which forms engineers, architects and designers.



QS Ranking 2019 | Art & Design

FIRST41%LARGESTDesigners in ItalyPROVIDERare graduated from
Politecnico di Milano





ENROLLED STUDENTS at the School of Design





INTERNATIONAL STUDENTS

every year





















MILANO FASHION WEEK 19 • 25 FEBRUARY 2019 FALL/WINTER 2019/20

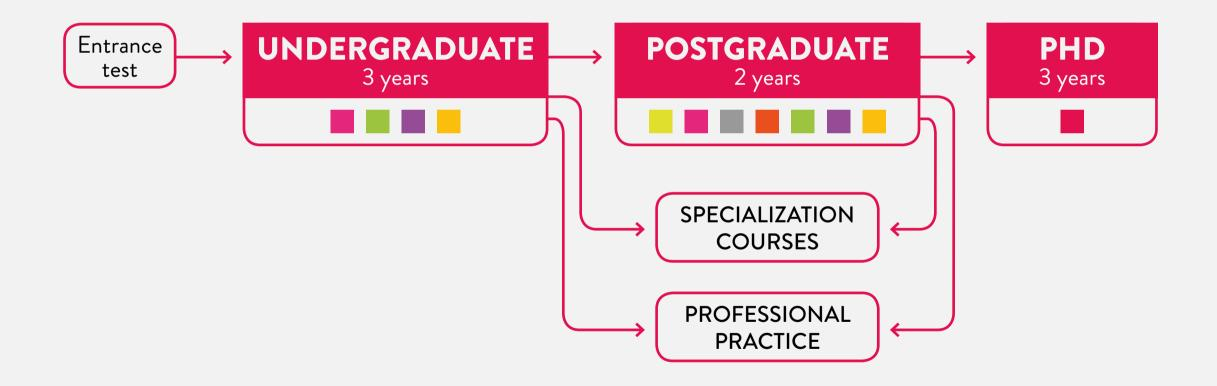




<section-header><section-header>

Mimmagine Design 2015

The path





UNDERGRADUATE - B.Sc 3 years	POSTGRADUATE - M.Sc 2 years	WEBSITE
DESIGN DEL PRODOTTO INDUSTRIALE	/ INTEGRATED PRODUCT DESIGN	productdesign.polimi.it
		<u>bachelor master</u>
	INTERIOR AND SPATIAL DESIGN	interiordesign.polimi.it
DESIGN DELLA MODA	DESIGN FOR THE FASHION SYSTEM	<u>moda.polimi.it</u>
	PRODUCT SERVICE SYSTEM DESIGN	<u>pssd.polimi.it</u>
	DESIGN & ENGINEERING	<u>design-engineering.polimi.it</u>
	DIGITAL AND INTERACTION DESIGN	digitalinteractiondesign.polimi.it

Further information

 Students can apply to our programs according to <u>their own level at their home</u> institution

- → We strongly advice to take **Italian courses** before coming (at least B1 level)
- → You can do here from a <u>minimum of 6 ECTS</u> to a <u>maximum of 36 ECTS</u> per semester
- → In order to come you have to apply and to <u>be nominated</u> from your home institution
- We try to satisfy students requests, but keep in mind that <u>all the courses have</u> <u>limited places</u>

COURSES AND CREDITS

© LAB|Immagine Design 2015





Course type

Design Studio

Project courses: Laboratorio \rightarrow students are divided according to the section

Corsi monografici 🗕 **Monographical Courses**

Project and Theory courses: may host all the sections or be divided

Corsi a scelta → Interdisciplinary courses: available to all the students from the **Elective Courses**

different design programs

Workshops →

Design Studio in 1/2 full weeks: students are divided according to the section

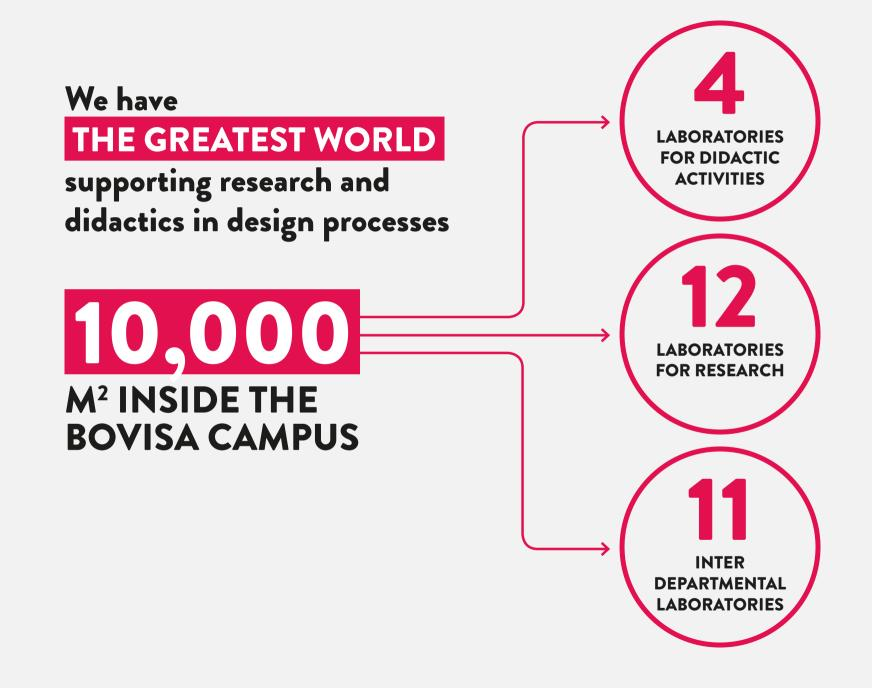
Courses and credits

Laboratori DESIGN STUDIOS You can work in teams with English speaking students

Courses and credits

WORKSHOPS 1 or 2 intensive full weeks of design studio → in February and June

OUR DIDACTIC TOOLS












Lab Modelli e Maglieria Fashion and Knitwear

To pass from a design concept to a real product with textiles

- sewing industrial machines
- cutting and sewing machines
- zigzag machines
- machines to work the skin
- knitting machines
- industrial ironing tables
- mannequins










Lab Allestimenti Exhibit Lab

Testing of interior design

Experimental verification: reconstruction of spaces in natural scale, prototypes of the furniture and exhibit items.

Students have access to the laboratory for making models independently and receive technical advice.









Lab Immagine

To represent and communicate the project

Take photographs analog and/or digital.

Eight theatres equipped with continuous illumination, flash and background for shooting scenes.









Lab Modelli e Prototipi Prototyping Lab


Rapid Prototyping

Laser scanner for reverse modeling
Laser cutting

Polystyrene, plastics (even with vacuum thermoforming) and metallic materials.



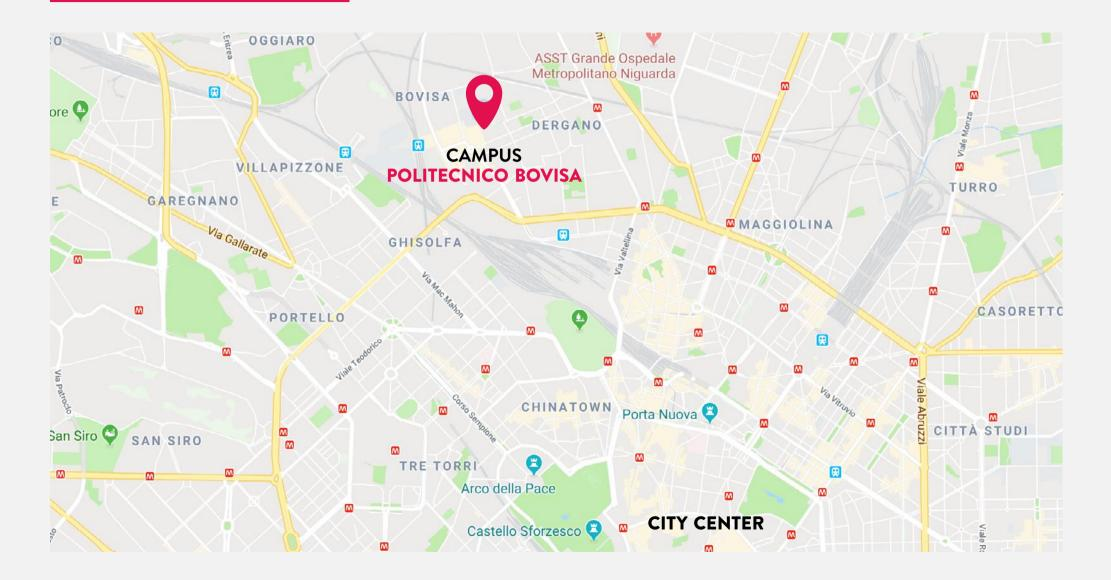






CAMPUS MAP

How to reach Bovisa Campus



International exchange office

exchange-bovisa@polimi.it

More info available at the following link: <u>https://www.polimi.it/en/exchange-students-incoming/</u>